A800 FRESH BREW

Hundreds of different coffee orders, each and every one made to the same high standard is easy with the A800 Fresh Brew. The A800 Fresh Brew, bean to cup solution was designed to produce every cup of coffee brewed to order, meaning better taste, less waste. With the ability to use up to 3 different bean types and choose hot or iced, everyone gets the coffee they enjoy most.

RECOMMENDED DAILY OUTPUT

Cups per Day: Up to 250





the groundbreaking technology that extracts more flavor for unrivaled in-cup-quality



EASYCLEAN

Automatic cleaning system – perfect hygiene in just a few steps



TOUCH SCREEN

10.4-inch display with incredibly simple operating concept and attractive product presentation



YOUR A800 FRESH BREW: CONFIGURED TO YOUR PREFERENCES

11 A800 FRESH BREW FEATURES

- 2 Rear Hoppers 2.5lbs/each, lockable
- 1 Front Hopper 1.3 lbs, lockable
- Automated height-adjustable combined water and coffee outlet
- Cup senso
- $\ iQFlow^{TM}$

Optional Features:

- Coffee grounds chute

2 ACCOUNTING SYSTEM

Can be used for various payment methods, Mastercard or Visa cards, Apple
 Pay and NFC (near field communication) payment methods





COLORS

Black/chrome





Franke Kaffeemaschinen AG cs-info.ch@franke.com

Franke Coffee Systems GmbH cs-info.de@franke.com

Franke Coffee Systems Americas cs-coffeesales.us@franke.com

Franke Coffee Systems UK sales@Frankecoffeesystems.co.uk

TECHNICAL DATA

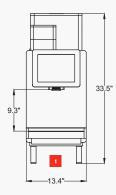
MACHINE MODELS

1 A800 Fresh Brew

Electrical Connection 208V (30 A)

Dimensions 13.4 in x 33.5 in x 23.6 in (W / H / D)

Weight (empty) approx. 135 lbs





WATER QUALITY REQUIREMENTS

Aroma Fresh and pure taste, with no perceptible aroma

Color Clear

Total Hardness 70 - 140 ppm (mg/l)

4-8 gpg

Carbonate hardness 3 - 6° dH CH (carbonate hardness)

50 - 105 ppm (mg/l)

Acid content/ph value 6.5 - 7.5 pH
Chlorine content < 0.5 mg/l
Chloride content < 30 mg/l

TDS 30 - 150 ppm (mg/l)

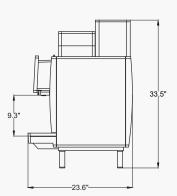
(Total dissolved solids)

Electrical conductivity 50 - 200 µS/cm (microsiemens)

Iron Content < 0.3 mg/l

Water pressure 80 – 800 kPa (0.8 – 8 bar)

Flow rate > 0.1 l/sec Water temperature $< 25 \,^{\circ}\text{C}$



WATER CONNECTION AND DRAIN

Water connection 3/8" compression fitting, L = 59 in

Drain hose Dia = 0.75in, L - 78.7 In

ADD-ON UNITS

2 ACCOUNTING SYSTEM

Accounting systems Cashless payment system

Electrical connection 120V (10 A)

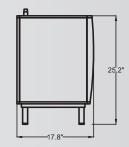
Dimensions 7.9 in / 25.2 in/ 17.8 in (W / H / D)

AC200

Weight (empty) approx. 50 lbs
Compatible with A800 Fresh Brew

Colors Black







ACCOUNTING SYSTEM

AC125CL

Accounting systems Cashless payment system Electrical connection 120V (10 A)

Dimensions 5 in x 6 in x 12 in (W / H / D)

Weight (empty) approx. 4 lbs
Compatible with A800 Fresh Brew

Colors Black











